





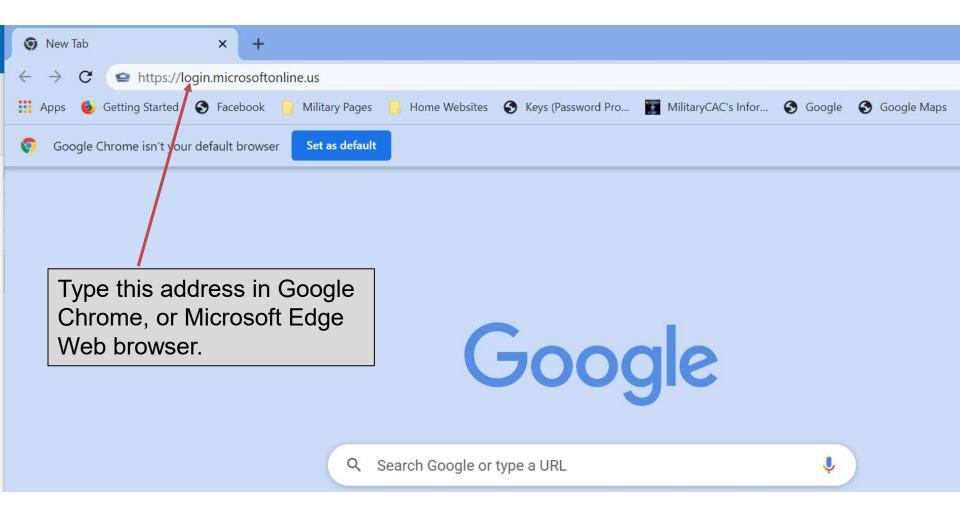




- HOW TO GET ON MLC MICROSOFT 365 TEAMS
- HOW TO CONFIRM IF YOUR ARMY.MIL, OR 365
  ACCOUNT HAS BEEN MIGRATED
- HOW TO REQUEST TO BE MIGRATED TO TEAMS MICROSOFT TEAMS 365
- 1. Before you begin, ensure you know which certificate is your authentication cert.
- 2. Ensure you have Microsoft Edge and Google Chrome apps installed on your pc.
- 3. If you will be using a dod pc, ensure it has Microsoft teams installed on it.
- 4. If you have not been migrated to Microsoft 365, request to be migrated. See slides 13-17





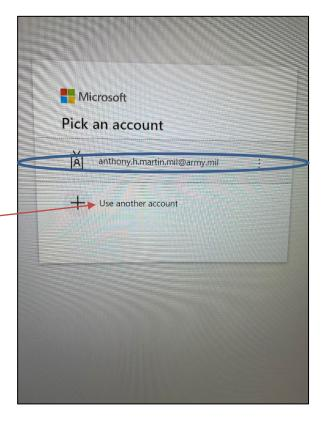






#### If you initially see your john.doe.mil@mail.mil, account Click, "<u>USE ANOTHER ACCOUNT</u>" Then type in your

Then type in your john.doe.mil@army.mil






"THIS IS WHAT GOOGLE CHROME WILL LOOK LIKE"



# GLOBAL DIRECTORY

Once you have your army.mil account showing as you see here, click on "Sign in with CAC/PIV"





douglas.k.adams.civ@army.mil

Password

Sign in

Sign in with CAC/PIV

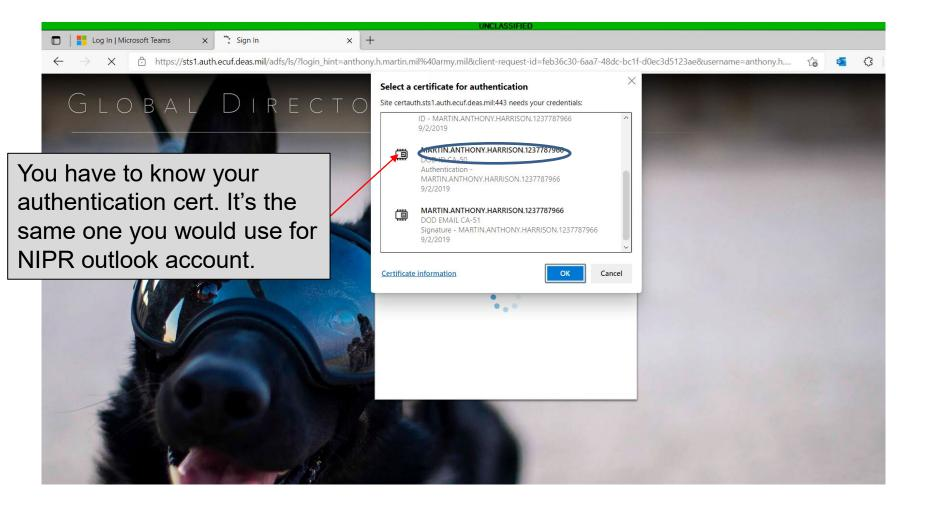
I have read & consent to terms in the Information Systems User Agreement.



# HOW TO ADD MICROSOFT TEAMS FOR MLC

"THIS IS WHAT MISCSOFT EDGE WILL LOOK LIKE"









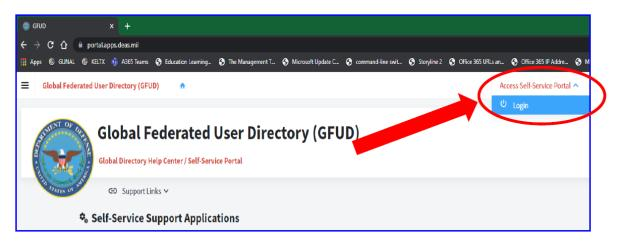
# Once you are in Teams you will be added to the class a couple days prior to the start of class.





# How to check if you've been migrated to Army 365

- 1.) NETCOM will notify users before they're migrated by sending them an email before they migrate them to Army 365.
- 2.) To check if you've been migrated to Army 365 Open link to: https://portal.apps.deas.mil
- 3.) On the upper right, Click on 'Access Self Service Portal' so that the Login link appears.







≡	Global Federated User Directory (GFUD)					~	Default Theme 🗸
:	Dashboard	Account Info					
Ø	User Managed Groups						
θ	My Account ^	Display Name		Duty Bldg Name	4291 / Rm Basement Left side	Service Code	Α
	Account Info	Last Name		Duty Room Name	Basement Left side	Admin Org Cd	USARMY
	My Profile	First Name		Duty Installation	jblm	Gov Agncy Cd	AR2A
	My Owned Mailboxes	Middle Name		Duty Phone	(253) 967-4692	Customer Code	ARMY-NETCOM
		Pref. First Name		Fax		Cadency	
		Job Title	IT Specialist (CUSTSPT)	Mobile		Tenant Code	Army
		Persona Title		Phone Other		Tenant Email Domain	@army.mil
		Persona User Name		Phone Other		Tenant on MSFT Domain	@armyeitaas.mail.onmicrosoft
		Persona UPN		Work Phone		Tenant ID	d3e45a15-02fe-4f9a-b77c-e5db
		CAC Address		Phone TTYTDD		Duty Org	
		EDIPI		Phone Relay			106th Signal Brigade
		DTC		D		Duty Office Code	NETC-SFB-DIK
		PTC	CIV	Pager		Duty Installation Code	Joint Base Lewis-McChord, WA
		EDIPI-PTC		Secure Phone		Cource Anchor	

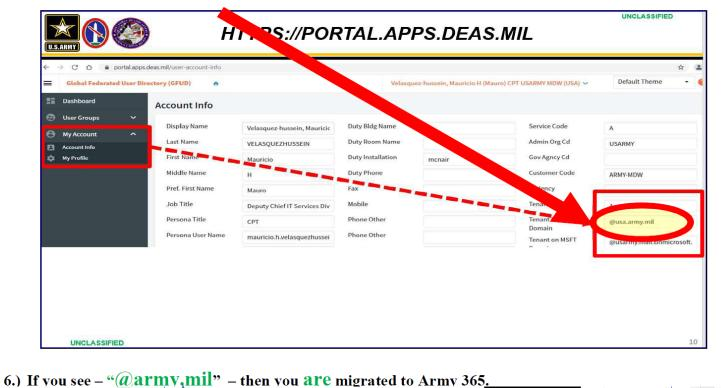
#### 4.) On the left side column- click on 'My Account' and then click on 'Account Info'

TRAIN TO LEAD!





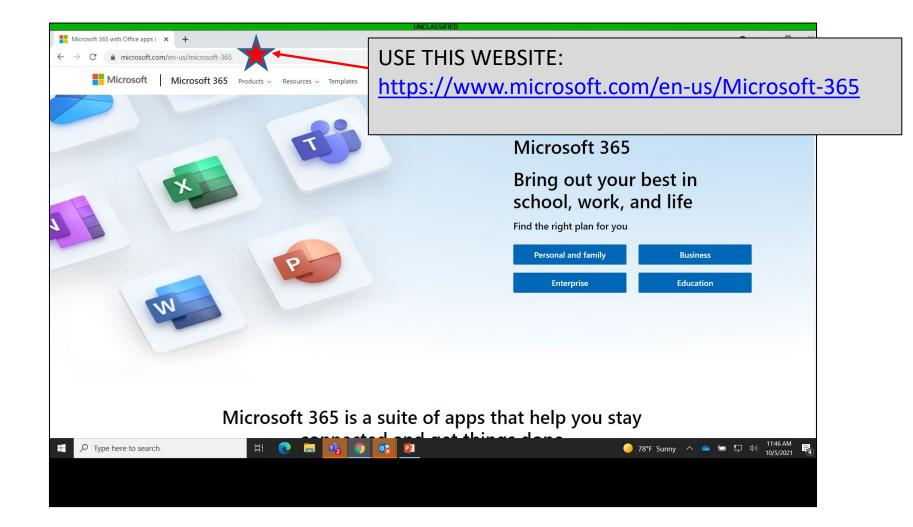
5.) If you see – "usa.army.mil" – then you have NOT been migrated to Army 365 yet.



TRAIN TO LEAD!



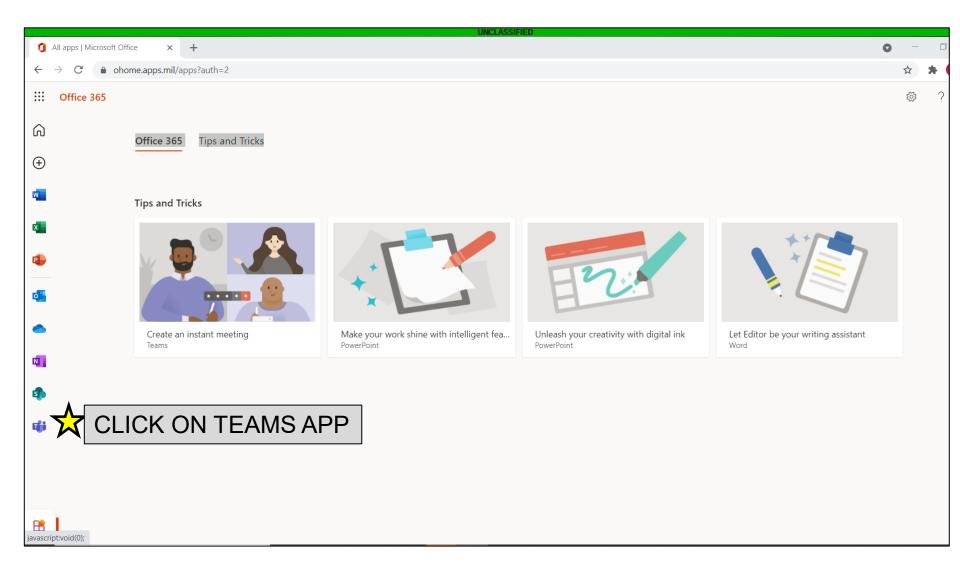




TRAIN TO LEAD!



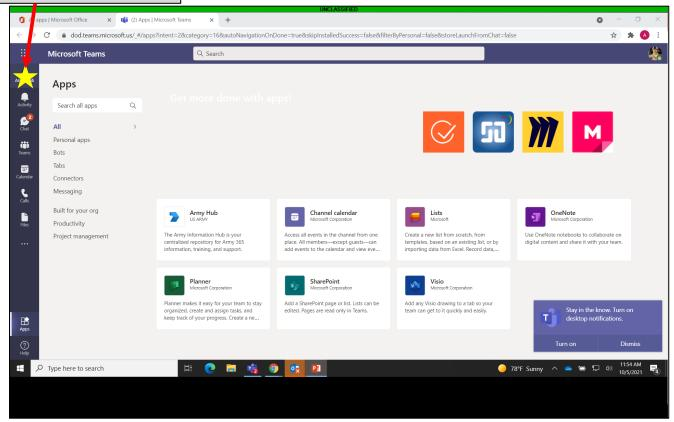








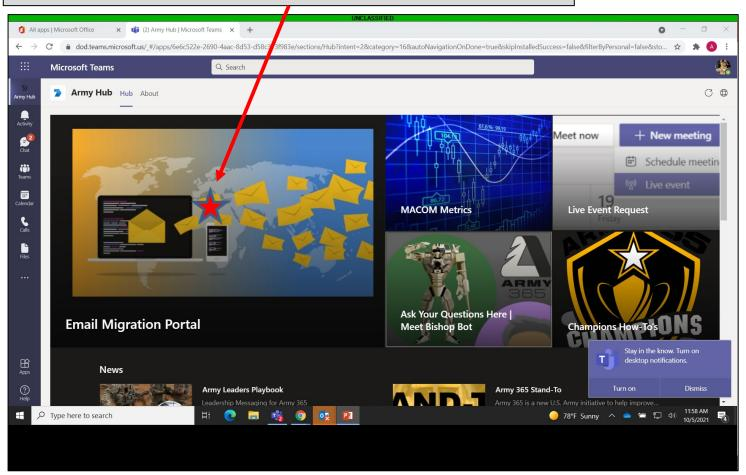
### CLICK ON ARMY HUB







## CLICK ON ARMY, "EMAIL MIGRATION PORTAL"

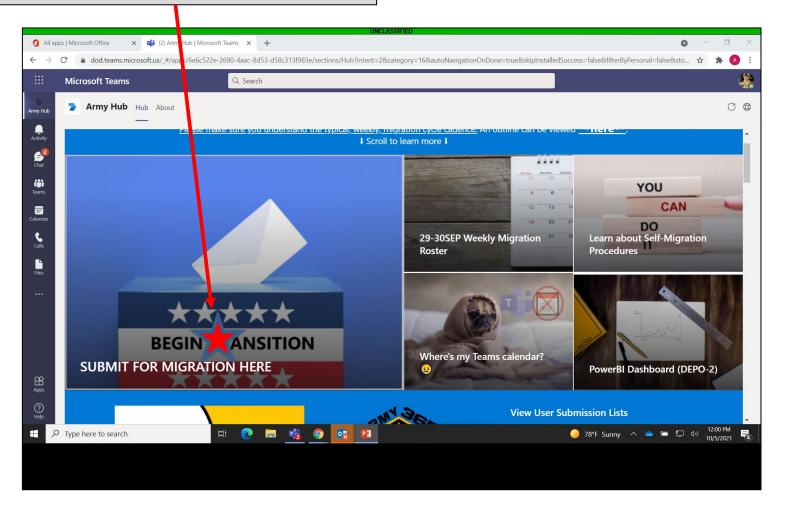


TRAIN TO LEAD!





#### SUBMIT FOR MIGRATION HERE



TRAIN TO LEAD!